## **AIR NOZZLES AND JETS**

Superior designed Air Nozzle and Jets reduce compressed air consumption and noise levels while maintaining Laminar Flow for Strong Blowoff

#### WHAT ARE THEY - REASONS TO USE

Air Nozzles are the smallest air amplifiers for point applications. There are two types: and aspirator or coned shaped type and so-called star-shaped profiles. The aspirator types provide greater flow amplification, ideal for cooling but have a lower force/air consumption ratio than star-shaped versions. So when higher force is more important, the star profile versions are the best choice.

Air Jets entrain large volumes of surrounding air through the Jet (similar to air amplifiers) and are more efficient than Air Nozzles because of their larger size. The larger the "air amplification nozzle or jet" the greater the efficiency for flow amplification although larger star profile nozzles can give a higher force/air consumption ratio.

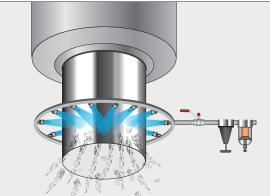
The most important reasons to use Air Amplification Nozzles and Jets apart from energy reduction is safety and reduced noise levels. All Nex FlowTM Air Nozzles and Jets meet OSHA standard CFR 1910.242 (b) for dead end pressure. Noise levels are dramatically reduced up to 10dBA along with lower energy consumption.



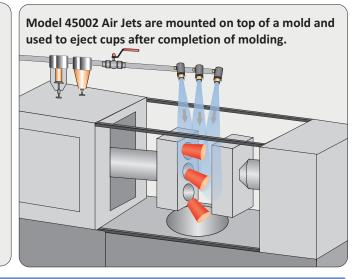


The Nex Flow<sup>™</sup> Air Mag<sup>™</sup> "patent pending" star profile air amplifying nozzle has the best force/air consumption ratio known. Ideal when higher force required in blowoff applications.

**Nex Flow**<sup>™</sup> Nozzles and Jets: Our range of nozzles can address most valid applications for blowoff and cooling.



Model 47003 Nozzles are mounted along the circumference of a one meter diameter piston rod to blow off debris from its surface. The Nozzles are operated only when piston rod retracts in to the cylinder.



Nex Flow<sup>™</sup> Air Products Corp. 10520 Yonge Street, Unit 35B-220 Richmond Hill, ON, Canada, L4C 3C7 Tel: +1-416-410-1313 Fax: +1-416-410-180 or +1-716-626-3001

## HOW IT WORKS

Air Mag<sup>™</sup> Nozzle Model 47004AMF – Compressed air enters at point (A). Surrounding air (B) is entrained over the specially designed surface profile as the small amount of compressed air exits the specially designed holes drilled in the nozzle and combines at (C) to form a concentrated high velocity, laminar flow stream of amplified air flow and concentrated force with very high ratio of force/cfm.

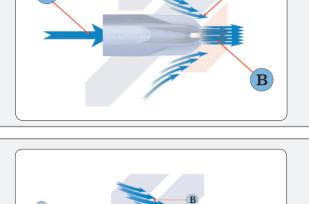
#### HOW IT WORKS

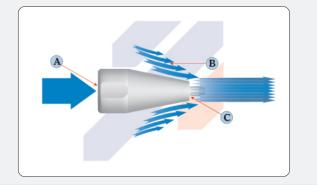
Air Nozzle - Models 47001, 47002, 47003, 47003S, 47003S-316L, 47004, 47004S, 47004S-316L, 47009, 47009S, 47009S-316L Compressed air enters at point (A). Surrounding air (B) is entrained over a specially designed profile surface by the action of the small amount of compressed air leaving the ring gap at point (C). This results in a concentrated high velocity, laminar flow stream of amplified air with maximized force.

#### HOW IT WORKS

X-stream<sup>™</sup> Air Nozzle - Model 47010 - Compressed air enters at point (A). Surrounding air (B) is entrained over a specially designed profile surface by the action of the small amount of compressed air leaving the small drilled holes at point (C). This results in a concentrated high velocity, laminar flow stream of amplified air with maximized force.

AIR NOZZLES	
PART NO.	DESCRIPTION
47004AMF	Cast Zinc high force/air consumption efficiency Air MagTM nozzle - ¼" female NPT or BSP
47001	Brass Mini Nozzle with 10/32 fitting or metric equivalent
47002	Brass Mini Nozzle with copper tube - male
47003	Standard Aluminum 1/8" NPT or BPS male fitting
47003S	Standard 303/304 Stainless Steel 1/8" NPT or BPS male fitting
47003S-316L	Standard 316L Stainless Steel 1/8" NPT or BPS male fitting
47004	Extra Strong Aluminum 1/4" NPT or BPS male fitting
47004S	Standard 303/304 Stainless Steel 1/4" NPT or BPS male fitting
47004S-316L	Standard 316L Stainless Steel 1/4" NPT or BPS male fitting
47009	Adjustable Aluminum Nozzle with 1/8" male NPT or BPS fitting
47009S	Standard 303/304 Stainless Steel 1/8" NPT or BPS male fitting
47009S-316L	Standard 316L Stainless Steel 1/8" NPT or BPS male fitting
47010	X-Stream <sup>™</sup> Anodized Aluminum Strong Force Nozzle with ¼" female NPT or BPS fitting





**AIR NOZZLES** 

С



## **AIR NOZZLES**

## THE NEX FLOW<sup>™</sup> AIR MAG<sup>™</sup> NOZZLES





The "Patent Pending" **NEX FLOW<sup>™</sup> AIR MAG<sup>™</sup> NOZZLE** is extremely efficient in producing a higher force/unit of air consumption because of its unique design utilizing small diameter air exit holes to concentrate the air flow from the other holes, along with entrained air to produce a high force at the target. This design also extends the distance for laminar flow allowing greater flexibility in use at a distance. It even out performed so-called laval type nozzles and does not have the annoying whistling sound that might occur with such designs.



Model 47004AMF – is the first product of the The Nex Flow<sup>™</sup> Air Mag<sup>™</sup> "patent pending" star profile air amplifying nozzle and has the best force/air consumption ratio known. Ideal when higher force required in blowoff applications.

Sound Level 78 dBA at 3 ft. (0,91m) at 80 psig (5.5 bar)

## HOW TO PROVE FOR YOURSELF HOW GOOD A NOZZLE IS?

The Nex Flow<sup>TM</sup> Air Mag<sup>TM</sup> nozzle is designed so that the force at a particular pressure will be approximately the same as competitive nozzle of star type profile design. To compare and prove the superiority of the Nex Flow<sup>TM</sup> Air Mag<sup>TM</sup> nozzle this makes it easy by simply replacing the other nozzle and seeing what happens. To do this, have a pressure regulator and gauge upstream. And if possible a flow meter upstream. Either have a scale to blow against or just apply it your particular application. For each nozzle, adjust the pressure upstream to that it is the same for all nozzles tested. This is what you can expect.....

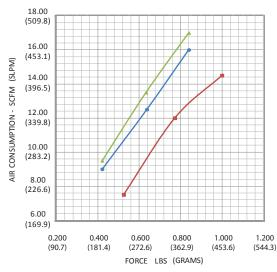
If you replace any competitive nozzle, you will probably have to cut back the pressure as you will get more force from the Nex  $\operatorname{Flow}^{\mathbb{M}}$  Air  $\operatorname{Mag}^{\mathbb{M}}$  nozzle. This is because the air consumption is "less" at any given pressure which also means less pressure drop in the line as the air flows out through the nozzle. So you will actually be getting a bit more pressure and force as a result. You can then cut back the pressure if not needed thereby reducing compressed air use even more.

If you have a flow meter, all nozzles can be tested comparatively.

Alternatively, you can just try the various nozzles and you will find the Nex Flow<sup>™</sup> Air Mag<sup>™</sup> nozzle to perform better simply because there is less pressure drop since it uses less compressed air, indicating its greater efficiency.

## When Power is Needed the Air Mag nozzle is at the Leading Edge of All Other Air Nozzle Designs:

- 1.) Thick fins and calculated geometry on the outer body makes the nozzle more safe and sturdy for industrial environments as the air exit holes cannot be blocked by hand( Meets OSHA regulations on dead end pressure)
- 2.) Compact 1 piece design for greater strength specifically designed to withstand industrial environments and mo worker friendly i.e no chance for breaking or exploding like 2 piece designs.
- 3.) Elegant sleek design for a better Coanda effect with engineered surface to provide laminar flow and high velocity with lower air consumption
- 4.) Patented hole design allows for the compressed air to exit with greater efficiency and reduced turbulence allowing the air to reach the target with zero drag.
- 5.) 10-20% more force per unit of air consumption compared with competitors and usable at greater distance due to high concentration of air flow and patented design.
- 6.) Engineered body design reduces the noise level by entraining the surrounding air and producing a lower exhaust noise level.
- 7.) Concentrated flow to reach long distances Workable at greater distances than competitive air nozzles Ideal for cleaning CNC machines where metal chips could could bounce back on the face or in breathing in wood working router produced dust if too close.
- 8.) Special outer shape and widely spaced fins allows for easy cleaning and buffed surface minimizes the sticking and collecting of dust an dirt.
- 9.) Precise machined threads, rugged design and the material quality means long life and unlikely to break.
- 10.) Especially ideal for point applications in which a nozzle is required to target a specific part at greater distance yet with a wide enough flow profile and force to equal that of competivie nozzles at a greater distance.



## FORCE EFFICIENCY OF THE NEX FLOW™ MODEL 47004AMF AIR MAG™ NOZZLE TO COMPETITIVE VERSIONS

----- NEX FLOW<sup>TM</sup> ----- EUROPEAN ------ N. AMERICAN

Note: Data for Force measured at 6". Data measurement was done at a college test laboratory utilizing accurate force and flow measurement equipment. All nozzles tested under the same conditions. Published data was not used - only actual measurements made in the lab.

Note: Data for Force measured at 6						
INPUT LINE PRESSURE	NEX FLOW™		EUROPEAN STAR		NORTH AMERICAN	
PSIG (BAR)	AIR MAG <sup>™</sup> NO	ZZLE	TYPE DESIGN	N	STAR TYPE DESIGN	
	Force-Lbs	SCFM				
	(Force-gms)	(SLPM)				
40	.525	7.5	.421	9.0	.421	9.5
(2.8)	(238)	(212)	(191)	(255)	(191)	(269)
60	.772	12.0	.637	12.5	.633	13.5
(4.1)	(350)	(340)	(289)	(354)	(287)	(382)
80	1.00	14.5	.840	16.0	.840	17.0
(5.5)	(454)	(411)	(381)	(453)	(381)	(481)

#### ADVANTAGES OF THE AIR MAG<sup>™</sup> DEGISN

- . Lowest air consumption for force produced
- . lower noise levels
- . no whistling sound
- . single piece design for extra strength



Note: Data for Force measured at 6"

## PERFORMANCE OF THE NEX FLOW<sup>™</sup> AIR MAG NOZZLES

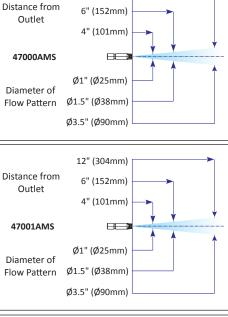
AIR MAG NOZZLE - MODEL 47000AMS - 4mm.							
INLET PRESSURE PSIG (BAR) 20 (1.4) 40 (2.8) 60 (4.1) 80 (5.5) 100 (6.9) 120 (8.3)							
FORCE	0.888	0.154	0.229	0.300	0.336	0.430	
LBS (GRAMS)	(40)	(70)	(104)	(136)	(166)	(195)	
AIR CONSUMPTION	0.5	1	2.5	3.5	5	6	
SCFM (SLPM)	(14)	(28)	(71)	(99)	(142)	(170)	

AIR MAG NOZZLE - MODEL 47001AMS – 5mm.								
INLET PRESSURE PSIG (BAR)								
FORCE	0.168	0.320	0.463	0.631	0.772	0.838		
LBS (GRAMS)	(76)	(145)	(210)	(286)	(350)	(380)		
AIR CONSUMPTION	2	4.5	6.5	8	10	12		
SCFM (SLPM)	(57)	(128)	(184)	(227)	(283)	(340)		

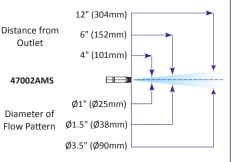
AIR MAG NOZZLE - MODEL 47002AMS - 6mm.							
INLET PRESSURE PSIG (BAR)							
FORCE	0.265	0.496	0.728	0.948	1.120	1.320	
LBS (GRAMS)	(120)	(225)	(330)	(430)	(510)	(600)	
AIR CONSUMPTION	5	8	11	14	17	20	
SCFM (SLPM)	(142)	(227)	(311)	(396)	(481)	(566)	

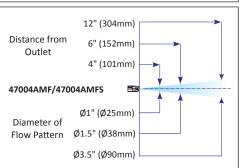
AIR MAG NOZZLE - MODEL 47004AMF/47004AMFS - 1/4" INLET PRESSURE 20 40 60 80 100 120 PSIG (BAR) (1.4)(2.8)(4.1)(5.5)(6.9)(8.3)FORCE 0.264 0.525 0.772 1.00 1.10 1.34 LBS (GRAMS) (500)(120) (238) (350) (454) (610) 5 7.5 12 14.5 16 AIR CONSUMPTION 18 SCFM (SLPM) (142)(212)(340)(411)(453) (510)

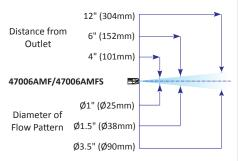
AIR MAG NOZZLE - MODEL 47006AMF/47006AMFS - 1/2"						
INLET PRESSURE 20 40 60 80 100 120   PSIG (BAR) (1.4) (2.8) (4.1) (5.5) (6.9) (8.3)						
FORCE	1.06	2.03	2.98	3.92	4.63	5.07
LBS (GRAMS)	(480)	(920)	(1350)	(1780)	(2100)	(2300)
AIR CONSUMPTION	21	33.5	45	54.5	62	68
SCFM (SLPM)	(510)	(949)	(1274)	(1543)	(1756)	(1925)



12" (304mm)



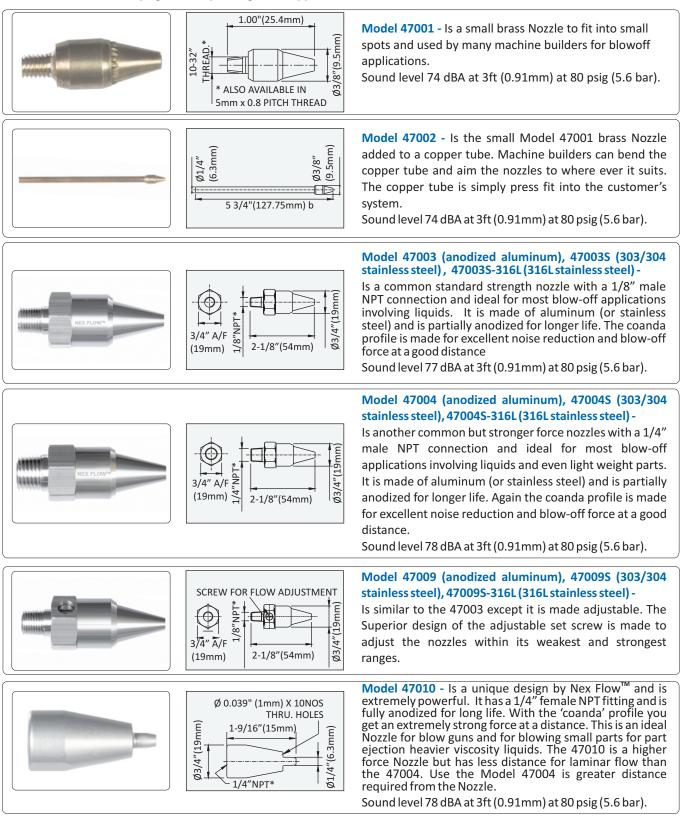




Nex Flow<sup>™</sup> Air Products Corp. 10520 Yonge Street, Unit 35B-220 Richmond Hill, ON, Canada, L4C 3C7 Tel: +1-416-410-1313 Fax: +1-416-410-180 or +1-716-626-3001

#### AIR NOZZLES:

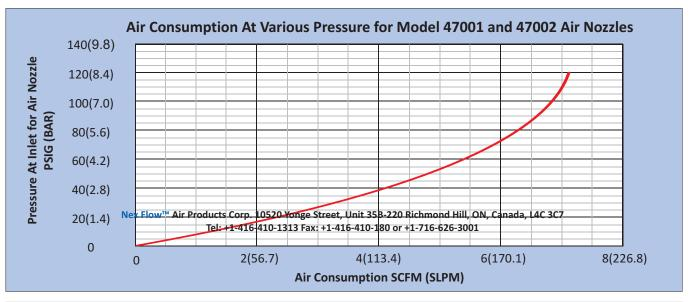
Nex Flow<sup>™</sup> Nozzles are designed to fit into small spaces. We have an adjustable Nozzle for some applications and then a few different Nozzles with varying force, depending on the application.

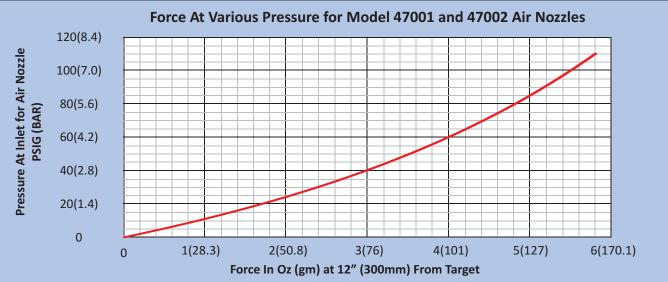


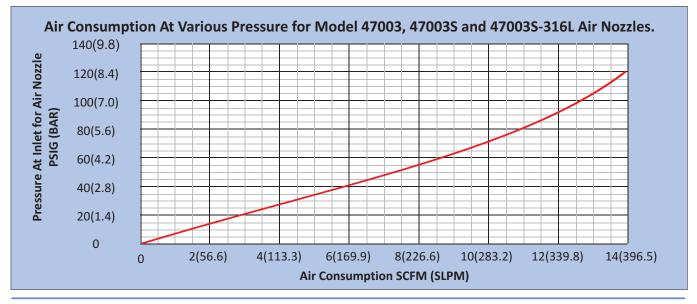
\*BSP Threads or Adaptors can be supplied depending on country location.

## **AIR NOZZLES**

# **≫NEX FLOW**<sup>™</sup>

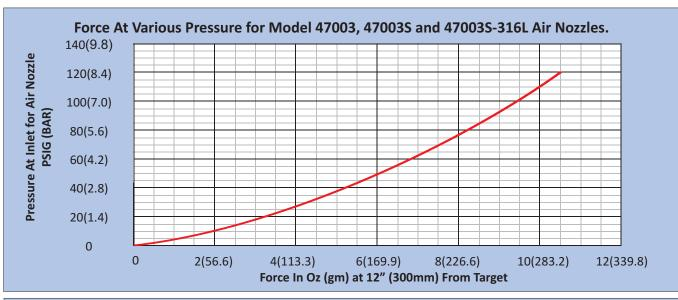


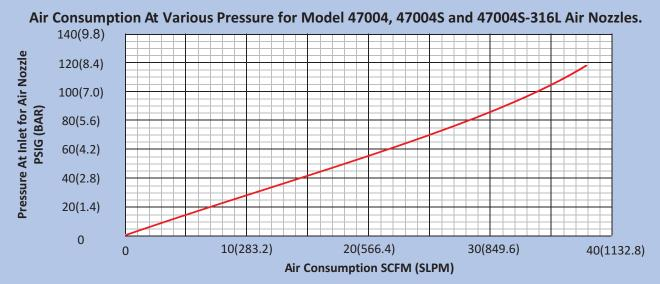


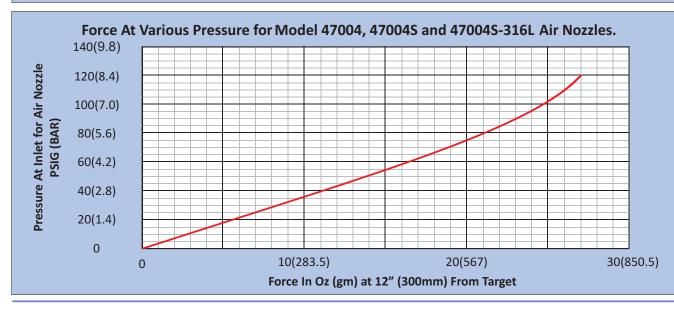


Nex Flow<sup>™</sup> Air Products Corp. 10520 Yonge Street, Unit 35B-220 Richmond Hill, ON, Canada, L4C 3C7 Tel: +1-416-410-1313 Fax: +1-416-410-180 or +1-716-626-3001

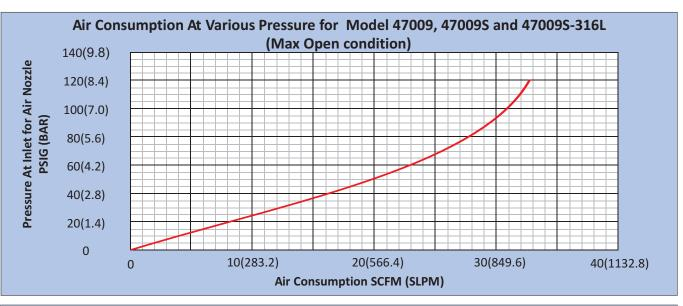
AIR NOZZLES AND JETS

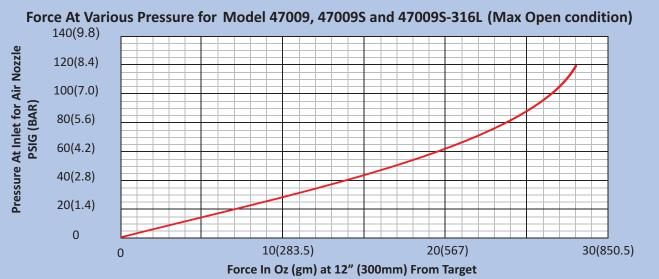


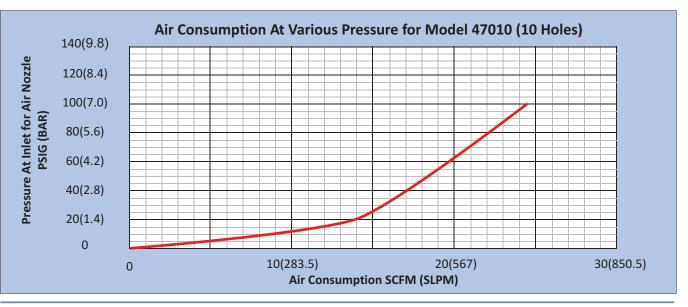




AIR NOZZLES AND JETS

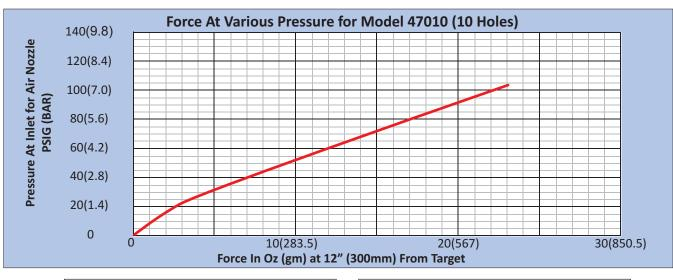


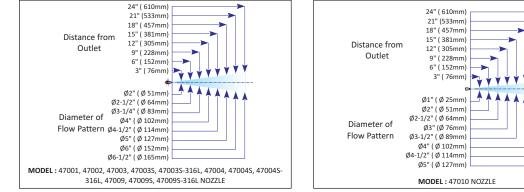




Nex Flow™ Air Products Corp. 10520 Yonge Street, Unit 35B-220 Richmond Hill, ON, Canada, L4C 3C7 Tel: +1-416-410-1313 Fax: +1-416-410-180 or +1-716-626-3001

## **AIR NOZZLES**





#### **AIR NOZZLES**

PART NO.	DESCRIPTION
47004AMF	Cast Zinc high force/air efficiency Air Mag <sup>™</sup> nozzle - 1/4" female NPT or BPS
47001	Brass Mini Nozzle with 10/32 fitting or metric equivalent
47002	Brass Mini Nozzle with copper tube - male
47003	Standard Aluminum 1/8" NPT or BPS male fitting
47003S	Standard 303/304 Stainless Steel 1/8" NPT or BPS male fitting
47003S-316L	Standard 316L Stainless Steel 1/8" NPT or BPS male fitting
47004	Extra Strong Aluminum 1/4" NPT or BPS male fitting
47004S	Standard 303/304 Stainless Steel 1/4" NPT or BPS male fitting
47004S-316L	Standard 316L Stainless Steel 1/4" NPT or BPS male fitting
47009	Adjustable Aluminum Nozzle with 1/8" male NPT or BPS fitting
47009S	Standard 303/304 Stainless Steel 1/8" NPT or BPS male fitting
47009S-316L	Standard 316L Stainless Steel 1/8" NPT or BPS male fitting
47010	X-Stream <sup>™</sup> Anodized Aluminum Strong Force Nozzle with ¼" female NPT or BPS fitting

#### STAINLESS STEEL RIGID FLEX HOSE (REFER TO PAGE E9 FOR THE RIGID FLEX HOSE)

PART NO.	DESCRIPTION
6RF (MM / MF)	6" Stainless Steel Rigid Hose which can be flexed to a shape
12RF (MM / MF)	12" Stainless Steel Rigid Hose which can be flexed to a shape
18RF (MM / MF)	18" Stainless Steel Rigid Hose which can be flexed to a shape

E-mail:- = sales@nexflow.com = sales@nexflowair.com = sales@nex-flow.com Web:- = www.nexflow.com = www.nexflowair.com = www.nex-flow.com

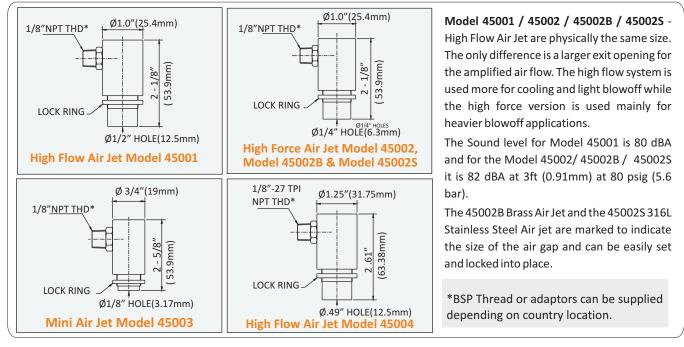
#### AIR JETS:

Air Jets are larger than Nozzles and used when a wider area needs to be hit with the amplified air. They are significantly more efficient than Nozzles although often use as much compressed air. Their best use is to replace pairs of Nozzles that are used for part ejection or for blowoff applications that require greater force than that provided by Air Knives or Air Movers. Nozzles are for point use while air jets can fan out somewhat for better continuous blowoff when a row of them are made. Nex Flow<sup>™</sup> Jets are all made adjustable with a lock ring to assure the security of any gap setting. They have a female 1/8″ NPT and made lightweight with anodized aluminum.

**6 models are available:** From left to right is Model 45001 High Flow Air Jet, Model 45002 High Force Air Jet and Model 45003 Mini Air Jet all in anodized aluminum, the Model 45002B High Force Air Jet in brass and the Model 45002S High Force Air Jet in 316L Stainless Steel and the Model 45004 High Force Fat Air Jet Amplifier in anodized aluminum.



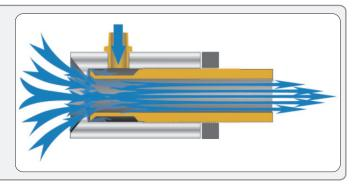
The **Mini Air Jet Model 45003** is ideal for small spots where a Nozzle may not be adequate for wider coverage of air flow. It is most compact air jet available with high force and adjustability. Sound level is 82 dBA at 3ft (0.91mm) at 80 psig (5.6 bar).



Air Jets perform similar to Adjustable Air Amplifiers - with the same lock ring and methodology. **Nex Flow™** Air Jets are adjustable and come with a lock ring to fix the gap.

#### HOW IT WORKS

Model 45001, 45002, 45002B, 45002S, 45003 and 45004 Air Jets use a small amount of compressed air entering the annular chamber and exit via small ring nozzle at high speed over a "coanda" profile. This creates a vacuum entraining outside air converting the pressure to a high flow output while maintaining a high blowoff force. Energy cost and noise levels are reduced as a result.



Nex Flow<sup>™</sup> Air Products Corp. 10520 Yonge Street, Unit 35B-220 Richmond Hill, ON, Canada, L4C 3C7 Tel: +1-416-410-1313 Fax: +1-416-410-180 or +1-716-626-3001



The LARGE FAT Air Jet Air Amplifier is the largest fat jet/smallest air amplifier with the same design as the high performance air jets to give you the most optimal performance with an adjustable gap and lock ring to set the gap in place.

## WHAT THEY ARE – REASONS TO USE

*Nex Flow*<sup>™</sup> **FAT Air Jet** Air Amplifier is made of anodized aluminum and with a fine thread for a fine and accurate adjustment of the air gap to the setting desired for any particular application.

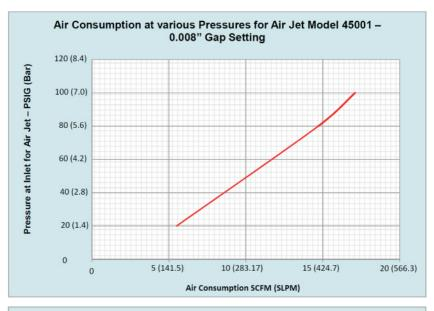
The **Nex Flow**<sup>TM</sup> **FAT Air Jet** Air Amplifier is a transition size in between an air jet and the larger air amplifiers. It provides for superior air flow amplification and high force for blow off and cooling applications.

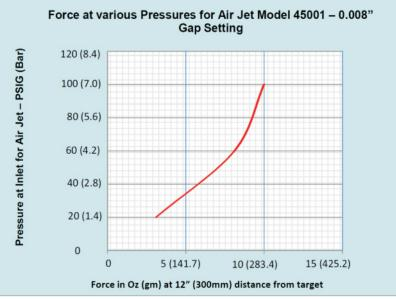
## RIGID FLEX HOSE NOZZLE ACCESSORIES - TO HOLD AND AIM NOZZLES AND JETS

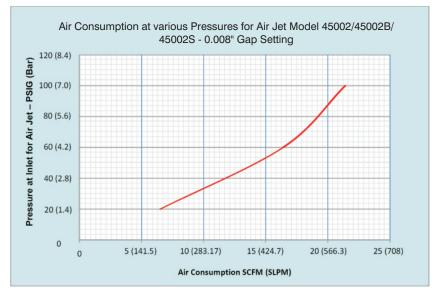
The unique Nex Flow<sup>™</sup> RIGID FLEX hose is an all stainless steel hose that does not break after a few bends like competitive rubber hoses with simple copper inserts. It is resistant to creep and crimping. Its all stainless construction allows it use in any difficult environment. They have ¼" male NPT welded end connections and come in 6", 12" and 18" overall lengths.

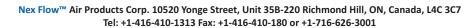


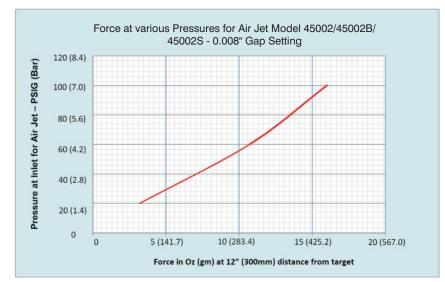
## **AIR JETS**

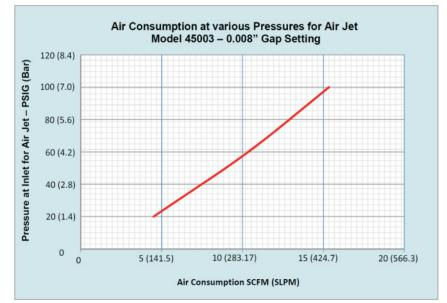










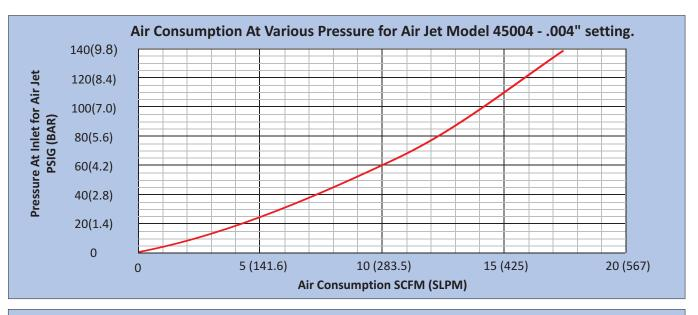


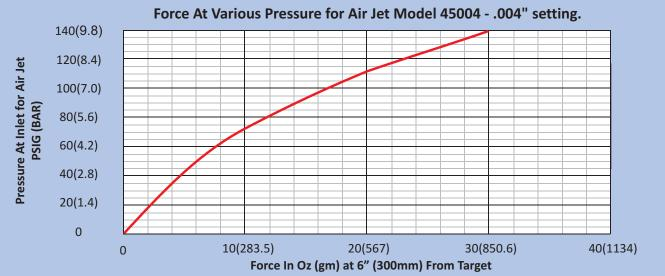


# AIR NOZZLES AND JETS

#### E-mail:- = sales@nexflow.com = sales@nexflowair.com = sales@nex-flow.com Web:- = www.nexflow.com = www.nexflowair.com = www.nex-flow.com

## **AIR JETS**





## **RIGID FLEX HOSE NOZZLE ACCESSORIES - TO HOLD AND AIM NOZZLES AND JETS**

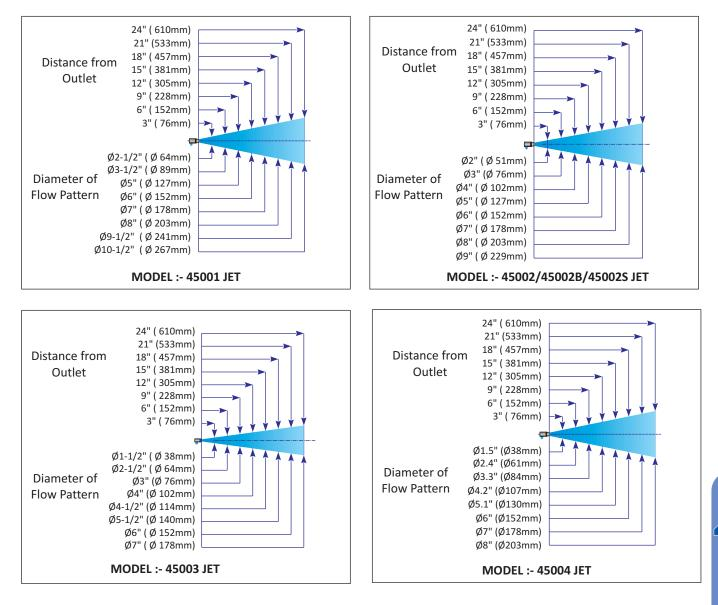
The unique Nex Flow<sup>™</sup> RIGID FLEX hose is an all stainless steel hose that does not break after a few bends like competitive rubber hoses with simple copper inserts. It is resistant to creep and crimping. Its all stainless construction allows it use in any difficult environment. They have ¼" male NPT welded end connections and come in 6", 12" and 18" overall lengths.





Nex Flow<sup>™</sup> Air Products Corp. 10520 Yonge Street, Unit 35B-220 Richmond Hill, ON, Canada, L4C 3C7 Tel: +1-416-410-1313 Fax: +1-416-410-180 or +1-716-626-3001

## AIR JETS



#### **AIR JETS**

PART NO.	DESCRIPTION
45001	High Flow Air Jet (aluminum, unmarked)
45002	High Force Air Jet (aluminum, unmarked)
45002B	High Force Air Jet (Brass, marked to indicate gap setting)
45002S	High Force Air Jet (316L stainless, marked to indicate gap setting)
45003	Mini - High Force Air jet
45004	Fat Air Jet Air Amplifier (aluminum, unmarked)

### STAINLESS STEEL RIGID FLEX HOSE

PART NO.	DESCRIPTION
6RF (MM / MF)	6" Stainless Steel Rigid Hose which can be flexed to a shape
12RF (MM / MF)	12" Stainless Steel Rigid Hose which can be flexed to a shape
18RF (MM / MF)	18" Stainless Steel Rigid Hose which can be flexed to a shape

## AIR EDGER<sup>™</sup> FLAT JET NOZZLE

## AIR EDGER<sup>™</sup> FLAT JET NOZZLE

Superior designed Flat Jet Nozzle reduces compressed air consumption and noise levels – with the use of different shims can vary the force from weak to strong depending on the application

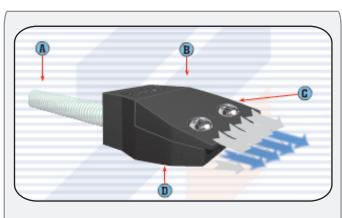
#### WHAT ARE THEY - REASONS TO USE

Model **47011** (cast zinc) **Air Edger<sup>™</sup> Flat Jet** and Model **47011S-316L** (316L stainless steel) is an extremely efficient flat jet air nozzle designed to provide a powerful stream of high velocity laminar flow and high force for blow off and cooling where air knives may not be enough

When bench tested against several other flat jets, even those with special designed holes or shims, the **Air Edger<sup>™</sup> Flat Jet** outperformed them all despite whatever claims others may make. Air consumption and noise levels are minimized with its special design and configuration.



The **Nex Flow<sup>™</sup> Air Edger<sup>™</sup>** Flat Jet is available with various size "gaps" all set by a flat shim. Three standard shim sizes are available - .004" (.10 mm), .008" (.2mm) and .020" (.51 mm). One, two or more shims can be "stacked" for a larger gap and greater force.



#### HOW IT WORKS

Compressed air enters the flat jet at the rear port at (A). Air is entrained at point (B) and (D) by the compressed air stream that leaves the flat jet from a small gap at the end. The entrained air follows the profile that directs the airflow in a perfect straight line to create a uniform sheet of air along the 2" length of the Air Edger™ Flat Jet Nozzle. The amplified air stream maximizes velocity and force to produce a well-defined sharp edge laminar flow with minimal wind shear for reduced energy use in blow off and cooling. Two screws at (C) allow you to vary the gap with a variety of sizes of shims (.004", .008" or .020"). One or two shims may be used.



Air Edger<sup>™</sup> Flat Jet with .008" gap setting blows water from under the caps on a bottling line moving at high speed



Air Edger<sup>™</sup> Flat Jet with .020" gap setting provides a powerful force to blow of dirt and debris in an extrusion line

## AIR EDGER<sup>™</sup> FLAT JET NOZZLE

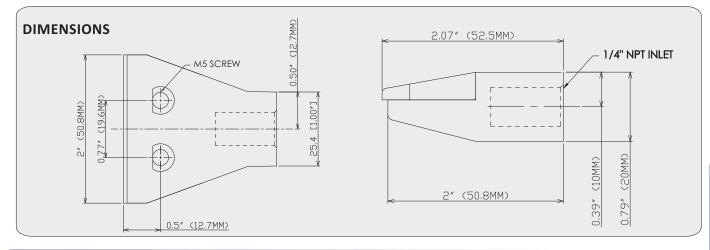
## PERFORMANCE

#### AIR CONSUMPTION AND FORCE

MODEL	MODEL	SCFM (SLPM) at	FORCE in
Cast	316L	80 PSIG Measured at	Ounces (grams)
Aluminum	Stainless	entrance to jet	at 12" from target
Model 47011-4	Model 47011S-316L-4	20.5 (581)	12 (340)
Model 47011-8	Model 47011S-316L-8	31.3(887)	21 (595)
Model 47011-12	Model 47011S-316L-12	38.5 (1091)	27 (765)
Model 47011-16	Model 47011S-316L-16	41.0 (1161)	30 (850)
Model 47011-20	Model 47011S-316L-20	44.5 (1261)	33 (936)
Model 47011-24	Model 47011S-316L-24	47.0 (1331)	36(1020)
Model 47011-28	Model 47011S-316L-28	51.0 (1445)	39 (1106)



The Air Edger<sup>™</sup> Flat Jet Nozzle air gap is set by one or more shims. There are three basic shim sizes - .004" (.1 mm), .008" (.2 mm) and .020" (.5 mm). Shims may be stacked for larger gaps and for sizes in between the shim standard sizes offered. Shims available in both 304 stainless steel & 316L stainless (for the stainless **Air Edger**<sup>™</sup>). The greater the gap the more powerful the force.



#### **COMPARED TO COMPETITION**

It is not always clear how tests and measurements are made by competitors and therefore validating claims can be difficult since such values depend on how tests are done. Therefore we measured a competitive unit under the same conditions as we measured our units. The flat jet of the competitor is of a similar type except that they are using a saw tooth shim design and different internal dimensions. We obtained the following readings when measured using the same parameters as for Nex Flow units.

25.1 SCFM AIR CONSUMPTION AND 15 oz force (Published figures were 22 SCFM and 22 oz force)

One measure of efficiency is the ratio of Force/Air Consumption. The higher the ratio the better the efficiency. The force/ SCFM is a ratio of .54 based on measured figures when measured the same way as the Nex Flow units.

If we compare to that of the Nex Flow Model 47011-4 the ratio is 12/20.5 = .58 And for the Model 47011-8 the ratio is 21/31.3

= .67 In both cases the efficiency of the Nex Flow units are higher in the comparative tests done under the same conditions.

#### **FLAT JET NOZZLES**

PART NO.	DESCRIPTION
47011-4 & 47011S-316L-4	Air Edger <sup>™</sup> Flat Jet with .004" gap setting
47011-8 & 47011S-316L-8	Air Edger <sup>™</sup> Flat Jet with .008″ gap setting
47011-12 & 47011S-316L-12	Air Edger <sup>™</sup> Flat Jet with .012" gap setting
47011-16 & 47011S-316L-16	Air Edger <sup>™</sup> Flat Jet with .016" gap setting
47011-20 & 47011S-316L-20	Air Edger <sup>™</sup> Flat Jet with .020" gap setting
47011-24 & 47011S-316L-24	Air Edger <sup>™</sup> Flat Jet with .024″ gap setting
47011-28 & 47011S-316L-28	Air Edger <sup>™</sup> Flat Jet with .028″ gap setting
47111S-4	.004" 304 stainless steel shim
47111S-8	.008" 304 stainless steel shim
47111S-20	.020" 304 stainless steel shim
47211S	304 stainless steel shim set – Two (2) .004", Two (2) .008" and One (1) .020" shim
47111S-316L-4	.004" 316L stainless steel shim
47111S-316L-8	.008" 316L stainless steel shim
47111S-316L-20	.020" 316L stainless steel shim
47211S-316L	316L stainless steel shim set – Two (2) .004", Two (2) .008" and One (1) .020" shim

#### NOT SURE OF THE SIZE YOU NEED?

If you are not sure of which level of power you need, we recommend a Model 47211S Shim Set (for the cast zinc model) or a Model 47211S-316L Shim Set (for the 316L stainless steel model). The shim set consists of 2 - .004" shims, 2 - .008" shims and 1 - .020" shim and any two shims (or more) can be stacked to set the gap best suited to your application.

## **RIGID FLEX HOSE NOZZLE ACCESSORIES - TO HOLD AND AIM NOZZLES AND JETS**



The unique Nex Flow<sup>™</sup> RIGID FLEX hose is an all stainless steel hose that does not break after a few bends like competitive rubber hoses with simple copper inserts. It is resistant to creep and crimping. Its all stainless construction allows it use in any difficult environment. They have ¼" male NPT welded end connections and come in 6", 12" and 18" overall lengths.

#### STAINLESS STEEL RIGID FLEX HOSE (REFER TO PAGE M5 FOR THE RIGID FLEX HOSE)

PART NO.	DESCRIPTION
6RF (MM / MF)	6" Stainless Steel Rigid Hose which can be flexed to a shape
12RF (MM / MF)	12" Stainless Steel Rigid Hose which can be flexed to a shape
18RF (MM / MF)	18" Stainless Steel Rigid Hose which can be flexed to a shape