# Honeywell Home Filter Combinations



# FK76CS/FKN76CS

Reverse rinsing filter combination with rotatable connector flange

# APPLICATION

The filter combinations comprise reverse rinsing filter and pressure reducing valve in one appliance. They ensure a continuous supply of filtered water. The fine filter stops the ingress of foreign bodies, for example rust particles, strands of hemp and grains of sand and thus reduces the probability of corrosion. The pressure reducing valve prevents pressure damage and reduces water consumption.

All individual units correspond to the requirements of current DIN/DVGW specifications. Technical features of each unit also apply to the combination assembly.

# APPROVALS

• DVGW

approval for all filters with 100  $\mu$ m mesh sizes

# SPECIAL FEATURES

- Double Spin Technology
  - Cartridge with external rotor enabling simultaneous cleaning in lower and upper filter areas
  - Visual function check possible
- Balanced seat valve
- Filtered water supplied even during reverse rinsing
- Patented reverse rinsing system fast and thorough cleaning of the filter with small amount of water
- Memory ring indicates when next manual reverse rinsing is due
- Automatic reverse rinsing actuator with bayonet connector can be retrofitted
- Shock resistant clear synthetic material filter bowl enables easy checking of filter contamination
- Inlet pressure balancing no influence on outlet pressure by fluctuating inlet pressure
- Valve and filter inserts fully interchangeable
- Large filter surface
- Filter and complete filter bowl are replaceable
- Standardised discharge connection
- All materials are KTW approved
- Approved by TÜV LGA for low noise, Group 1 without limitations



Media					
Medium:	Drinking water				
Connections/Sizes					
Connection sizes:	<sup>3</sup> /4" - 1 <sup>1</sup> /4"				
Pressure values					
Min. operating pressure:	1.5 bar				
Max. inlet pressure with clear	16 bar				
filter bowl:					
Outlet pressure:	1.5 - 6.0 bar				
Operating temperatures					
Max. operating temperature	40 °C with clear filter bowl				
medium:					
Specifications					
Installation position:	Horizontal or vertical,				
	with filter bowl downwards				
Note: The filter is constructed for drinking water installations. In case of a					

process water application the filter has to be proven individually.

# CONSTRUCTION

#### Overview



# **METHOD OF OPERATION**

The filter combination combines reverse rinsing filter and pressure reducing valve in one appliance.

The downstream reverse rinsing fine filter holds back any dirt particles in the water. These particles are then completely flushed out by reverse rinsing.

Filters with Double Spin Technology have turbine blades which circulate the water and thereby set the rotor on the upper filter into a rotational motion. The internal impeller rinses off particles that have adhered to the upper filter at the intersecting points with the rotor.

The integral pressure reducing valve functions on a balanced force principle whereby the force exerted by a diaphragm is balanced against the force of an adjustment spring. The inlet pressure has no influence on opening or closing of the valve. Inlet pressure fluctuation does not therefore affect the outlet pressure.

## TRANSPORTATION AND STORAGE

Keep parts in their original packaging and unpack them shortly before use.

The following parameters apply during transportation and storage:

Parameter	Value
Environment:	clean, dry and dust free
Min. ambient temperature:	5 °C
Max. ambient temperature:	55 °C
Min. ambient relative humidity:	25 % *
Max. ambient relative humidity:	85 % *

\*non condensing

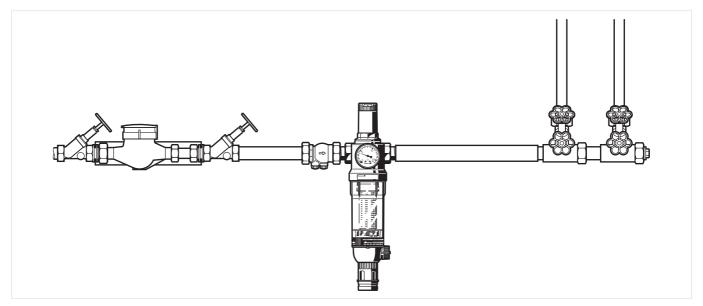
	Components	Materials		
1	Spring bonnet with adjustment knob and setting scale	High-quality synthetic material		
2	Threaded male connections	Brass		
3	Rotatable connector piece (FK76CS only)	Red bronze		
4	Housing with pressure gauge	Red bronze		
5	Fine filter in clear filter bowl	Shock-resistant, clear transparent synthetic material filter bowl, stainless steel fine filter		
6	Ball valve with drain connection	Brass (Ball Valve body), Stainless steel (ball), Plastic-durethan (drain adapter)		
	Not depicted components:			
	Valve insert complete with diaphragm and valve seat	High-quality synthetic material, fibre-reinforced NBR diaphragm		
	Double wring wrench	Plastic		
	Seals	NBR		

# **INSTALLATION GUIDELINES**

#### Setup requirements

- Install in horizontal or vertical pipework with filter bowl downwards
  - This position ensures optimum filter efficiency
- Install shut-off valves
- These filters are armatures which need to be maintained regularly
- Ensure good access
  - Pressure gauge can be read off easily
  - Degree of contamination can be easily seen with clear filter bowl
  - Simplifies maintenance and inspection
- The installation location should be protected against frost
- Fit immediately after water meter
- Related to the EN 806-2 it is recommended to install the filter immediately after the water meter
- In order to avoid flooding, it is recommended to arrange a permanent, professionally dimensioned wastewater connection

#### Installation Example

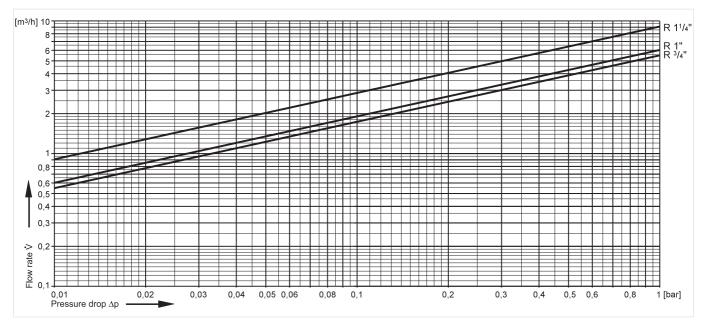


# **TECHNICAL CHARACTERISTICS**

#### kvs-Values

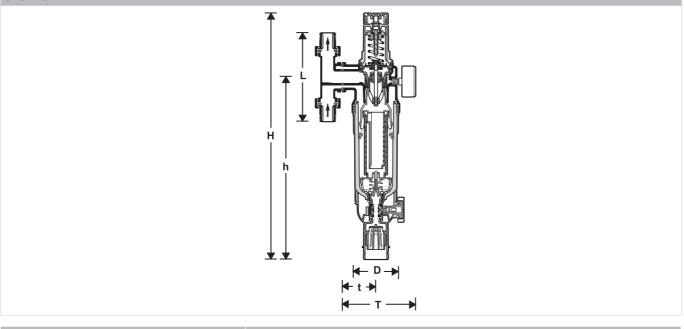
Connection sizes:	15	20	25	32
k <sub>vs</sub> -value (m <sup>3</sup> /h):	4.5	5.8	6.2	6.5

#### **Pressure drop characteristics**



# DIMENSIONS

### Overview



Parameter		Values			
Connection sizes:	R	3/4"	1"	11/4"	
Nominal sizes:	DN	20	25	32	
Weight:	kg	3.9	4.0	4.1	
Dimensions:	L	158	179	197	
	Т	177	177	181	
	t	95	95	99	
	Н	493	493	493	
	h	363	363	363	
	D	97	97	97	
DVGW registration number:	NW-9311AT2317				

Note: All dimensions in mm unless stated otherwise.

# **ORDERING INFORMATION**

The following tables contain all the information you need to make an order of an item of your choice. When ordering, please always state the type, the ordering or the part number.

#### Options

The filter combination is available in the following sizes: 3/4", 1" and 11/4".

- standard
- not available

		FK76CSAA	FKN76CS-1A
Connection type:	Filter mesh size 100 $\mu$ m, incl. rotatable connector piece	•	-
	DA74C with threaded male connections		
	Filter mesh size 100 $\mu\text{m},$ rotatable connector piece DA74C has	-	•
	to be ordered separately - see accessories		

Note: ... = space holder for connection size

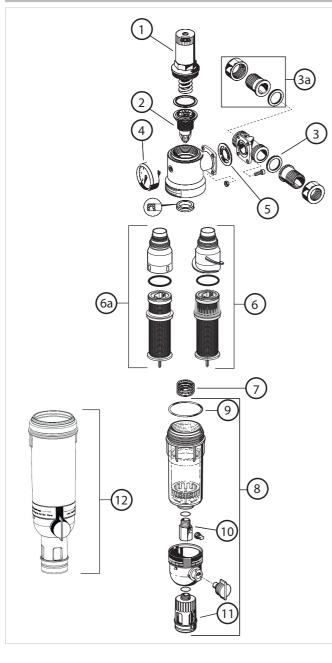
#### Accessories

	Descriptio	n	Dimension	Part No.		
	Z11S	Automatic reverse rinsing actuator				
		For automatic filter cleaning at presettable inte	ervals			
日 0 0 0 1 1 1 1 1 1 1 1 1 1 1 1 1 1 1 1 1		230 V, 50/60 Hz, 10 with moulded Schuko electrical plug Z11S-A				
		24 V, 50/60 Hz, 10 without electrical plug	Z11S-B			
		230 V, 50/60 Hz, 10 with moulded Type 12 electrical plug for Switzerland		Z11S-Z		
$\frown$	ZA76C	Connector piece				
		For conversion of the fine filters with rotatable connector pieces $(1^{1}/_{4}" \text{ and } 1^{1}/_{2}")$ into retrofit filter combinations (Converts 63 mm hole centres to 45 mm hole centres)				
			3/4"	ZA76C-3/4A		
			1"	ZA76C-1A		
3			11/4"	ZA76C-11/4A		
	VST06B	Connection set				
Ö Ö		Solder connections				
			1/2"	VST06-1/2B		
			3/4"	VST06-3/4B		
			1"	VST06-1B		
			1 <sup>1</sup> /4"	VST06-11/4B		
			$1^{1}/_{2}$ "	VST06-11/2B		
			2"	VST06-2B		
	DA74C	Rotatable connector piece				
		For connection of retrofit filters FN76CS.				
- Call			3/4"	DA74C-3/4A		
			1"	DA74C-1A		
			11/4"	DA74C-11/4A		
	ZR10K Double ring wrench for removing the filter bowl					
			<sup>1</sup> / <sub>2</sub> " + <sup>3</sup> / <sub>4</sub> "	ZR10K-1/2		
			$1" + 1^{1}/_{4}"$	ZR10K-1		
			$1^{1}/_{2}$ " + 2"	ZR10K-11/2		

#### **Spare Parts**

Filter combinations FK76CS / FKN76CS from 1997 onwards

#### Overview



	Description	Dimension	Part No.				
1	Spring bonnet complete with setting scale						
		$3/4$ " - $1^{1}/4$ "	0901517				
2	Valve insert complete (without sieve)						
		$^{3}/_{4}$ " - $1^{1}/_{4}$ "	D06FA-1A				
3	Union seal washer (10 p	cs.)					
		3/4"	0901444				
		1"	0901445				
		1 <sup>1</sup> /4"	0901446				
3a	<b>Connection set threaded</b>						
		3/4"	VST06-3/4A				
		1"	VST06-1A				
		1 <sup>1</sup> /4"	VST06-11/4A				
4	Pressure gauge						
		0 - 16 bar	M07M-A16				
5	Flange seal						
		$3/4$ " - $1^{1}/4$ "	5536400				
6	Filter insert complete*, for filters with Double Spin Technology, Filter mesh 100 µm						
		$3/4$ " - $1^{1}/4$ "	AF11DS-1A				
6a	Filter insert complete*, filter mesh 100 µm						
		3/4" - $11/4$ "	AF11S-1A				
7	Spring						
		<sup>3</sup> /4" - 1 <sup>1</sup> /4 "	2074900				
8	Clear filter bowl						
		$3/4$ " - $1^{1}/4$ "	KF11S-1A				
9	O-ring set (10 pcs.)	-					
		$3/4$ " - $1^{1}/4$ "	0900747				
10	Ball valve complete						
		$3/4$ " - $1^{1}/4$ "	KH11S-1A				
11	Drain connector						
		<sup>3</sup> / <sub>4</sub> " - 1 <sup>1</sup> / <sub>4</sub> "	AA76-1/2A				
12	Red bronze filter bowl	2 1					
		$3/4$ " - $1^{1}/4$ "	FT09RS-1A				

\*The filter guide (either with double spin or without double spin feature) is included in the packaging of the replacement filter inserts (AF11DS and AF11S) only for the sizes 1/2" up to  $1^{1}/4$ "!

#### For more information

homecomfort.resideo.com/europe



Ademco 1 GmbH Hardhofweg 74821 MOSBACH GERMANY Phone: +49 6261 810 Fax: +49 6261 81309 Manufactured for and on behalf of the Pittway Sàrl, La Pièce 4, 1180 Rolle, Switzerland by its Authorised Representative Ademco 1 GmbH ENOH-1104GE23 R0219 Subject to change © 2019 Resideo Technologies, Inc.

The Honeywell Home trademark is used under license from Honeywell International Inc.

